## Grain boundaries as weak links: The case of MgB<sub>2</sub> with reference to YNi<sub>2</sub>B<sub>2</sub>C

S. B. Samanta, H. Narayan,\* A. Gupta, and A. V. Narlikar<sup>†</sup> National Physical Laboratory, Dr. K. S. Krishnan Marg, New Delhi 110 012, India

T. Muranaka and J. Akimitsu

## Department of Physics, Aoyama-Gakuin University, 6-16-1 Chitosedai, Setagaya-ku, Tokyo, 157-8572, Japan (Received 21 November 2001; published 20 February 2002)

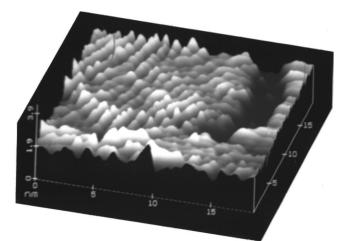
The grain boundaries (GB's) in the intermetallic superconductor  $MgB_2$ , interestingly, do not show suppression of supercurrent density. This unexpected behavior has been investigated by a scanning tunneling microscopy/spectroscopy technique at atomic resolution. The GB in MgB<sub>2</sub> is seen as an amorphous region extending from  $\sim$ 50 to 200 Å and has a metallic character. This observation supports proximity coupling between the grains, which explains why supercurrent density does not degrade in this material. The results for another intermetallic superconductor YNi<sub>2</sub>B<sub>2</sub>C having GB's (average width  $\sim$ 30 Å) that are quasi-insulating in nature have also been presented and compared with the former.

DOI: 10.1103/PhysRevB.65.092510

PACS number(s): 74.70.Ad, 68.37.Ef, 74.80.Bj

Grain boundaries (GB's) play an important role in determining the dissipationless critical current density  $(J_c)$  in technologically important polycrystalline superconductors. Depending on the exact nature and width of the GB, the  $J_c$ may get enhanced or degraded. As is well known<sup>1</sup> in high- $T_c$ cuprate superconductors, the GB cannot support large  $J_c$ . In contrast, one of the important features of intermetallic superconductor  $MgB_2$  (magnesium diboride<sup>2</sup>) with an unexpected high superconducting critical temperature  $T_{c_a}$  of 39 K is that the natural GB's in its polycrystalline sample<sup>3</sup> do not, or only marginally, exhibit  $J_c$  supression. This is technologically extremely important. In this paper we present results on the nature and width of the GB's in MgB<sub>2</sub> using an ambient temperature scanning tunneling microscopy/spectroscopy (STM/STS) technique at atomic resolution. A comparison of similar results in the case of superconducting quaternary borocarbide YNi<sub>2</sub>B<sub>2</sub>C, which has a GB response similar to that of cuprates, is also given.

One reason for the different GB response between cuprates and MgB<sub>2</sub> may be that the latter possesses a relatively large coherence length<sup>2</sup> (around 40 to 50 Å) exceeding the supposedly narrow grain-boundary width. This contention. however, seems erroneous for at least two reasons: (i) recent high-resolution transmission electron microscopy (HRTEM) studies<sup>4</sup> of MgB<sub>2</sub> have revealed the amorphous region of the grain boundary to be considerably wider, extending up to 500 Å wide, which far exceeds the coherence length, and (ii) with YNi<sub>2</sub>B<sub>2</sub>C, another intermetallic superconductor<sup>5</sup> but with a lower  $T_c$  of 15.5 K and a larger coherence length of about 60 Å, the grain boundaries do indeed manifest the "weak-link effects" across the GB's just like cuprates.<sup>6,7</sup> Our results show the nature of the amorphous region of the grain boundaries in the two intermetallics to be widely different. In the case of MgB<sub>2</sub> the amorphous region, although quite broad, is still metallic, while in the latter it is quasiinsulating. The metallic nature of the grain boundary in MgB<sub>2</sub> gives rise to proximity-type junctions between the neighboring grains with negligible weak-link effects, while in  $YNi_2B_2C$ the quasi-insulating boundary forms






FIG. 1. (a) STM image of a grain boundary 30 Å wide in  $YNi_2B_2C$  (scan size  $180 \times 180$  Å). Image in three-dimensional (3D) mode at 30° pitch. (b) STM image of a grain boundary 50 to 200 Å wide in MgB<sub>2</sub> (scan size  $1750 \times 1750$  Å). Image in 3D mode at  $60^{\circ}$ pitch.

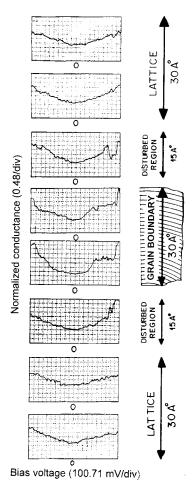


FIG. 2. Conductance spectra obtained within and at different distances away from the grain-boundary edges on both sides of the boundary in  $YNi_2B_2C$ . Overall boundary region over which the disorder is spread is seen to be 60 Å wide.

superconductor-intermetallic-superconductor (S-I-S) junctions, giving rise to a pronounced weak-link behavior.

The sample of MgB<sub>2</sub> for the present study was synthesized at Aoyama-Gakuin University, Tokyo, with preparation details that have been described elsewhere.<sup>1</sup> It had a sharp  $T_c$ of 39 K as measured by both resistive and inductive techniques. The polycrystalline YNi<sub>2</sub>B<sub>2</sub>C was synthesized by R. Nagarajan at Tata Institute of Fundamental Research, Mumbai, using the conventional arc-melting technique. The sample was phase pure, as confirmed by x-ray diffraction, and exhibited a sharp diamagnetic susceptibility at 15.5 K.

STM/STS studies on both intermetallic samples were carried out using a nanoscope system operating under ambient conditions. All the studies reported here were performed using a Pt-Ir tip scanning the surface in the constant current mode with a zero input filter and using a moderate feedback gain. Once stable and repetitive real time images of both grains and grain boundaries were obtained at the atomic level resolution, the instrument was switched into the STS mode and the normalized conductance spectra could be obtained within the boundary region as well as inside the grains. The normalized conductance spectra are a measure of local density of states and they change sensitively from the character-

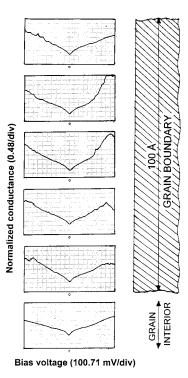


FIG. 3. Conductance spectra obtained within the amorphous region as one moves on a line along the width of the grain boundary and a representative single spectra obtained at the grain interior for the  $MgB_2$  sample.

istic V-shaped metallic type to the quasi-insulating type if the scanned layer becomes significantly resistive. Thus by mapping the conductance spectra and the way they are changing as one moves away from the center of the amorphous grainboundary region to the adjoining grains on either side, the relative change in the resistive nature of the scanned layer can be determined.

A number of GB's were investigated by STM/STS in both  $YNi_2B_2C$  and  $MgB_2$ . Figures 1(a) and 1(b), respectively, show the high-resolution images of typical grain boundaries in both the materials. The boundary region, which is amorphous, appears as a dark broad band separating the crystalline grains on either side, which are atomically resolved. In the case of the former the amorphous region is around 30 Å wide while in the case of the latter it varies from 50 to 200 Å. HRTEM studies<sup>4</sup> have shown an even larger width of grain boundaries in MgB<sub>2</sub>. In order to estimate the range over which the disorder is spread on either side of the grain boundary, we have carried out a systematic study of the conductance spectra and the way their characteristics change as one moves away from the boundary into the adjoining grains. The results for YNi<sub>2</sub>B<sub>2</sub>C are shown in Fig. 2. As may be seen, within the grain-boundary region, the normalized conductance as a function of bias voltage is markedly distorted from the characteristic metallic type and is near U-shaped, indicating the quasi-insulating nature of the grain boundary. The disturbed region of the grain boundary seems to persist within the adjoining grains up to a distance of about 15 Å on either side of the two edges of the boundary region, where the spectra observed continue to be distorted. Beyond this distance the metallic type spectra, however, seem to get restored on either side of the boundary. These observations indicate that the effective overall width of the grain-boundary region in  $YNi_2B_2C$ , where the atomic lattice is noticeably disturbed, is around 60 Å. The overall boundary width of 60 Å observed for  $YNi_2B_2C$  compares well with the reported value of its range of coherence and thus it is not surprising that the boundary does serve as a weak link as manifested through the rf superconducting quantum interference device effect.<sup>6,7</sup>

The above studies, when repeated for  $MgB_2$ , however, yielded unexpected results. The spectra obtained at the center of the grain boundaries, where the amorphous disorder is expected to be maximum, were far from quasi-insulating and instead were metallic-type and indeed did not seem to change significantly from those obtained from the center of the metallic grains. Figure 3 depicts a number of normalized conductance spectra obtained on a line as one moves along the width of the grain boundary and typical spectra observed at the middle of one of the adjoining grains. The characteristic V-shaped spectra observed in the grain-boundary region do not seem to vary noticeably from each other and from the grain interior. Moreover, a small dip at lower bias voltages is also observed in all STS plots. The origin of this dip is at present not clear.

These results show that the amorphous region of the grain boundary in  $MgB_2$  is quite different from  $YNi_2B_2C$ , and

- <sup>3</sup>D. C. Larbalestier *et al.*, Nature (London) **410**, 186 (2001).
- <sup>4</sup>Y. Zhu et al., Studies of High Temperature Superconductors, ed-

instead of being quasi-insulating it is metallic. Consequently, the grains in MgB<sub>2</sub> seem to be mutually coupled through strong proximity or superconductor-normal-superconductortype junctions. Such junctions, unlike the S-I-S type, in general may have only marginal effect on  $J_c$ , except perhaps close to the upper critical field  $Hc_2$ . This might explain the negative curvature of  $Hc_2(T)$  near  $T=T_c$  observed<sup>2</sup> for MgB<sub>2</sub>. Further, in the case of low- $T_c$  superconductors it has been shown that the proximity junctions can serve as effective pinning centers<sup>8</sup> for realizing high  $J_c$  values and thus it may not be unlikely that the presence of such junctions might in fact be responsible for the observed high  $J_c$  potential of MgB<sub>2</sub>.

To sum up, our STM/STS studies have revealed that grain boundaries in intermetallic superconductor  $YNi_2B_2C$ , which show weak-link effects, are quasi-insulating in nature. On the other hand, the metallic character of the grain boundaries in MgB<sub>2</sub>, although the grain boundaries are wider, leads to strong proximity coupling between the grains, and hence the absence of weak-link behavior could be explained.

The authors at National Physical Laboratory wish to acknowledge the financial support from CSIR, New Delhi, India (Grant Nos. 31/1/(179)/2000-EMR-I and 21(0463)/99-EMR-II).

- ited by Anant Narlikar (Nova Science, New York, 2001), Vol. 38.
- <sup>5</sup>L. C. Gupta, Philos. Mag. B **77**, 717 (1998).
- <sup>6</sup>N. Khare *et al.*, Appl. Phys. Lett. **69**, 1483 (1996).
- <sup>7</sup>N. Khare *et al.*, Physica C **316**, 257 (1999).
- <sup>8</sup>E. J. Kramer and H. C. Freyhardt, J. Appl. Phys. **51**, 4930 (1980).

<sup>\*</sup>Corresponding author. Email address: himnar@lycos.com <sup>†</sup>Present address: Departamento de Fisica, UFSCAR, São Carlos, Brazil.

<sup>&</sup>lt;sup>1</sup>D. Dimos *et al.*, Phys. Rev. B **41**, 4038 (1990).

<sup>&</sup>lt;sup>2</sup>J. Nagamatsu *et al.*, Nature (London) **410**, 63 (2001).